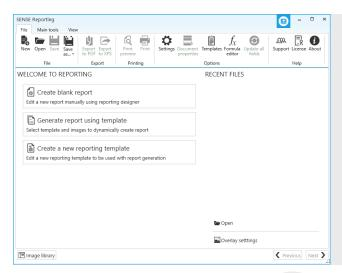
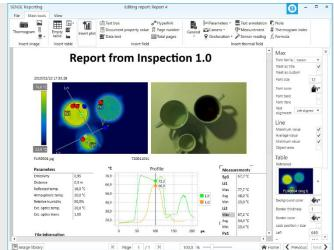


SENSE Reporting

High performing thermal reporting software, able to handle large reports with 100+ images





Functional

Flexible

Mix templates for different image groups while generating the report

Easy to personalize

Tailor your templates easily with your company's visual identification

Multilanguage

Choose the user interface language from over 20 available translations

Extremely fast

Generate 50 pages' report in less than a minute

Equipped with pre-made templates

Generate reports by using templates out of the box

Dynamic

Arbitrarily modify a predefined template or create one from scratch

Integrated Image Editor

SENSE Reporting contains Image Editor to analyse thermal images and sequences, equipped with unique features:

Polygon and magic wand

Draw an arbitrary measurement

Sketch

Add custom sketch image on the top of any thermal image

Custom palettes

Import or export any colorization

Fusion alignment

Fix alignment problems caused by the camera

Coverage for isotherms and measurements

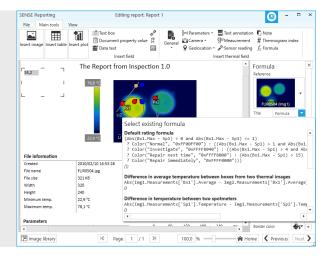
Calculate percentage of pixels within specified limits

Unique

SENSE Reporting is an innovative and reliable tool for generating thermal reports; professionally made reports will increase the quality of your thermal inspections

Formulas

Perform advanced calculations referencing data from one or more thermal images



Auto-placement algorithms

Create your own template in seconds

Automated summary

Insert a summary table with auto – pagination and customizable columns

Self-contained

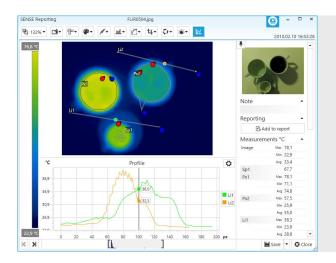
No Microsoft Office required

SENSE Software products are designed thermal images and sequences from **FLIR cameras** that generate images in radiometric JPG format

(including A-, B-, C-, K-, T-, E-, GF-, i-, P6- and FLIR One series)

Profile plot

Draw configurable temperature profiles of line measurements from different thermal images



Histogram plot

Include a histogram plot in your template from one or more thermal images at the same time

Scale image

Separate or integrate the scale image referring to any thermogram

Customizable tables

Use predefined table layouts or adjust data entries to show what is needed

Contact us for a quote for custom development services

SENSE Software Sp. z o. o.

al. Wyścigowa 14/413 02-681 Warszawa, PL

NIP:7010806599

www.sensesoft.eu

info@sensesoft.eu

+48 570 047 470